



Transaction Note: Valvoline Global Products Spinoff

Transaction & Company Overview

- Valvoline Global Products ("Valvoline GP") is a leading automotive lubricants and chemicals provider supplying motor oils, antifreeze & coolant, transmission fluid, grease & gear oil, and other automotive chemicals
 - Valvoline GP operated within Valvoline Inc. (NYSE: VVV), prior to the completion of the transaction (see below)
- On August 1, 2022 Valvoline Inc. announced an agreement to sell its Global Products business to Saudi Aramco, for \$2.65B in cash
- Now that this transaction is complete, Valvoline operates solely as a retail service platform with ~1,700 guick lube locations
- Valvoline sought the separation to focus on the faster growing and higher margin services business and is using the proceeds from the sale to return capital to shareholders, primarily in the form of stock buybacks

Transaction Stats

(Closed March 1, 2023)

~\$2.65B

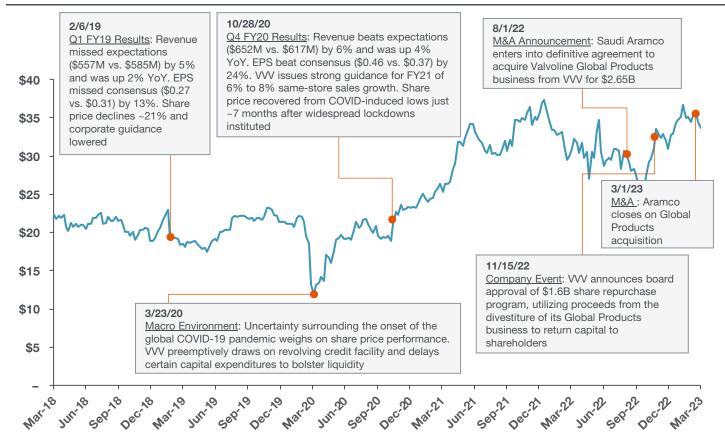
Implied TEV (in USD) of the Acquisition

Implied TEV / LTM EBITDA of the Transaction1

~44%

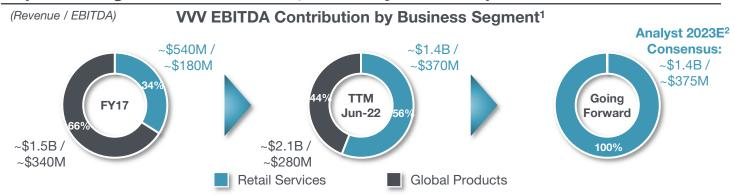
Global Products EBITDA Contribution to Consolidated VVV Results

Historical Stock Price Performance



Transaction Note: Valvoline Global Products Spinoff (Cont'd)

Repositioning as a More Focused, Pure-Play Service Operator



Leveraging a Leading Service Franchise to Unlock Shareholder Value

Historical Same-Store Sales Growth





TEV / 1 Year Forward EBITDA3



Valvoline Operates One of the Strongest Quick Lube Brands in the Marketplace — Growing Same-Store Sales an Average of 10% per Year and Consistently Adding New Units. The Company has Leveraged this Strength into a Premium Public Market Valuation Multiple by Making Retail Services its Sole Focus

Source: Company filings, Capital IQ

Assumes allocation of corporate costs in proportion to segment EBITDA contribution

Fiscal year ended September

Represents analyst consensus estimates

Transaction Note: Valvoline Global Products Spinoff (Cont'd)

Research Analyst Recommendations and Price Targets

			Price	TEV / EBITDA ¹				
Broker	Date	Recc.	Target	2023E	2024E			
CFRA	03/25/2023	Hold	\$39.00	N/D	N/D			
RBC Capital Markets	03/08/2023	Outperform	40.00	15.0x	12.8x			
Jefferies	03/02/2023	Buy	42.00	14.8x	12.7x			
PriceTarget Research	02/26/2023	Neutral	44.00	N/D	N/D			
Citi Group	02/24/2023	Neutral	37.00	15.1x	7.9x			
Argus Research	02/23/2023	Neutral	38.00	N/D	N/D			
Morgan Stanley	02/14/2023	Neutral	35.00	14.4x	12.6x			
J.P. Morgan	Morgan 02/08/2023		41.00	15.1x	12.5x			
Seaport Research	02/07/2023	Buy	41.00	15.1x	12.8x			
Median			\$40.00	15.0x	12.7x			
Price Target %	Upside to C	14.5%						

What the Street is Saying

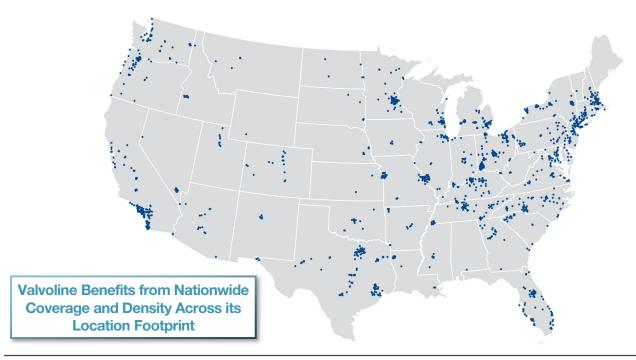
"We believe VVV [Valvoline] is poised to execute on its fast-paced unit growth targets and has meaningful catalysts for SSS [Same-store sales] growth & EBITDA margin expansion"

– Steven Zaccone, Citi Group

"Valvoline's operational focus is now on store expansion and increasing same-store sales...[and] intends to use ~\$1.6b... to buy back shares... effectively reducing its outstanding share base by 26%. Valvoline has benefitted from the shift to synthetic oils which carry higher margins and prices"

- Jeffrey Zekhauskas, J.P. Morgan

Valvoline Map of Locations — Retail Services



Source: Company filings, equity research filings, Capital IQ

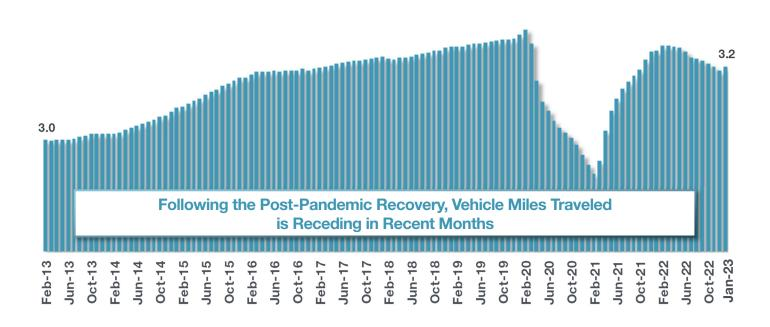
¹⁾ Fiscal year ended September

²⁾ Represents upside based upon the current share price as of March 31, 2023 (\$34.94)

A Look at Industry Indicators

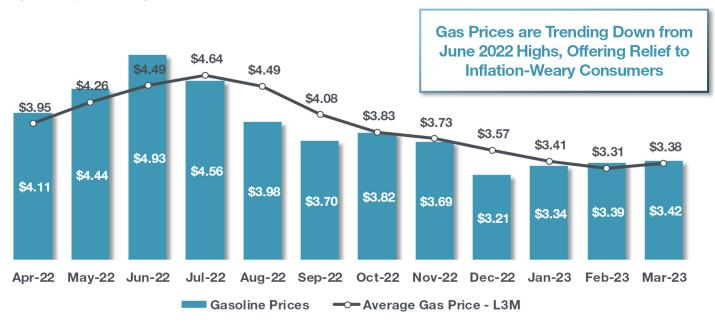
Nation-Wide Last Twelve Months ("LTM") Vehicle Miles Traveled

(US Vehicle Miles Traveled — All Systems; in Trillions)



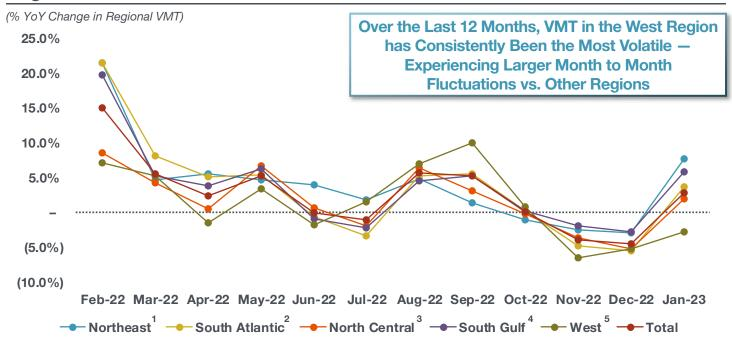
US Retail Gas Prices — Regular, All Formulations

(Price per Gallon, \$ in Actuals)

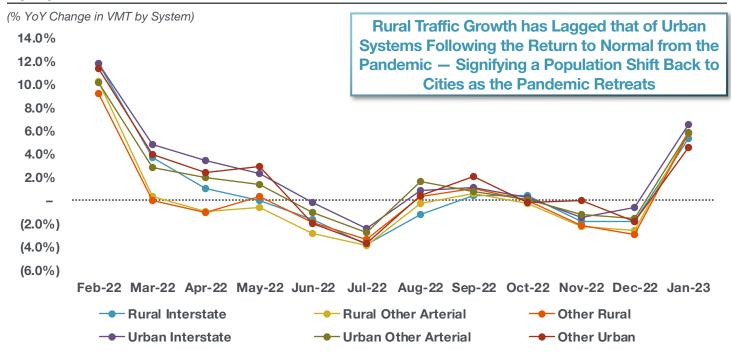


Understanding Vehicle Miles Traveled

Regional Performance



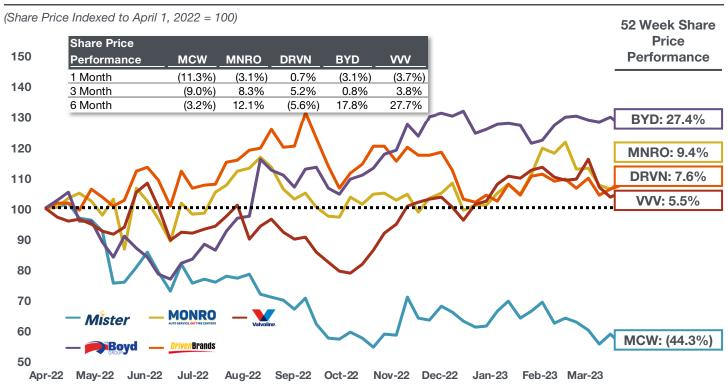
By System



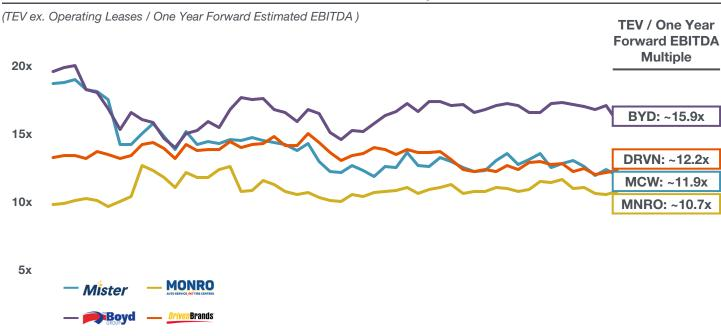
- Includes CT, ME, MA, NH, NJ, NY, PA, RI, VT Includes DE, Washington DC, FL, GA, MD, NC, SC, VA, WV
- Includes IL, IN, IA, KS, MI, MN, MO, NE, ND, OH, SD, WI
- Includes AL, AR, KY, LA, MS, OK, TN, TX Includes AK, AZ, CA, CO, HI, ID, MT, NV, NM, OR, UT, WA, WY

Public Trading Information

12 Month Share Price Performance Index



12 Month TEV / One Year Forward EBITDA Multiple

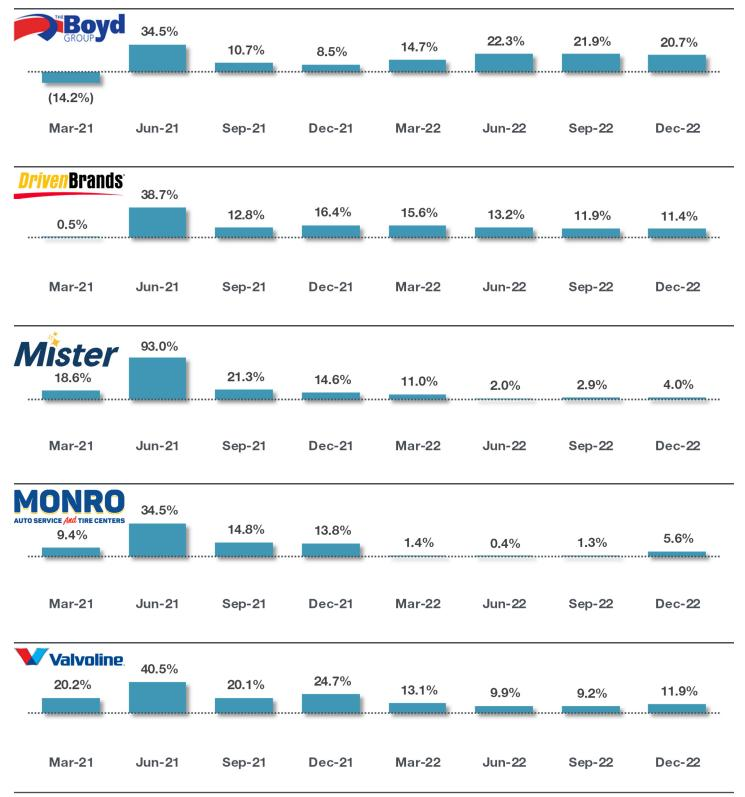


Apr-22 May-22 Jun-22 Jul-22 Aug-22 Sep-22 Oct-22 Nov-22 Dec-22 Jan-23 Feb-23 Mar-23

Automotive Service Quarterly

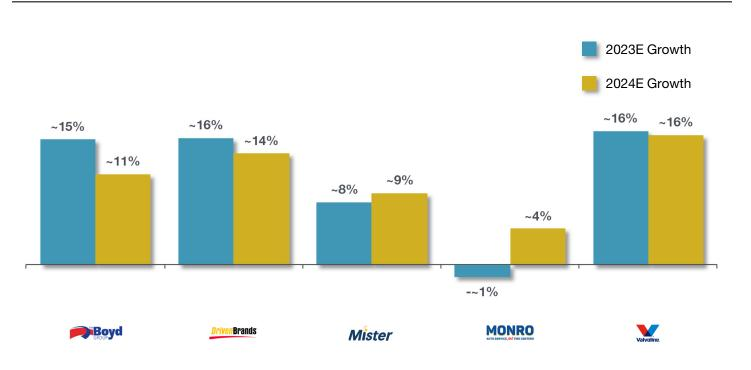
Car Wash Oil Change Collision Service Tires

Quarterly Same Store Sales

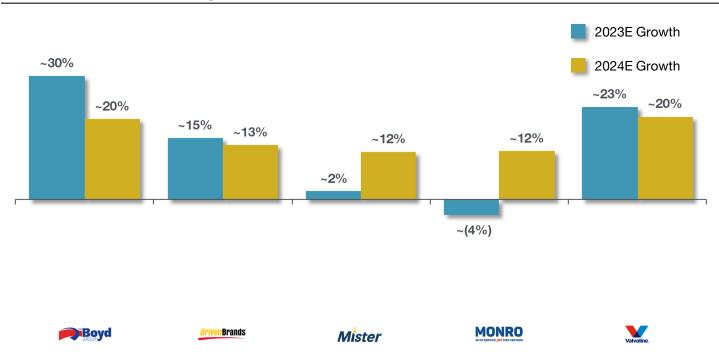


Growth Outlook

Revenue - Median Analyst Outlook



EBITDA — Median Analyst Outlook



Public Company Performance Metrics

Valuation Summary

(\$ in Millions, Except per Share Amounts)

						TEV / EBITDA			P/E		_
Company	Price as of 03/31/2023	% of 52W High	Market Cap	TEV	LTM	2023E	2024E	LTM	2023E	2024E	Net Debt / LTM EBITDA
Boyd Group Services ¹	\$159.67	97.0%	\$3,429	\$3,774	21.3x	16.0x	13.0x	NM	37.7x	28.8x	1.9x
Driven Brands ²	\$30.31	85.5%	5,075	7,587	14.8x	12.8x	11.3x	37.7x	24.7x	20.5x	4.7x
Mister Car Wash ³	\$8.62	54.3%	2,649	3,495	12.9x	12.1x	11.0x	31.0x	26.0x	21.9x	3.1x
Monro ⁴	\$49.43	88.7%	1,552	2,017	11.8x	10.8x	NM	40.9x	27.4x	NM	2.7x
Valvoline ^{5, 6}	\$34.94	93.6%	NM	5,617	17.7x	14.4x	12.5x	NM	29.8x	22.0x	NM
Total Median	\$34.94	88.7%	\$3,039	\$3,774	14.8x	12.8x	11.9x	37.7x	27.4x	21.9x	2.9x

Operating Summary

(\$ in Millions, Except per Share Amounts)

	LTM ⁷						Historical Sales Growth		Historical EBITDA Growth		
Company	Revenue	Gross Profit	EBITDA	Net Income	Margin		1 YR	3 YR	1 YR	3 YR	
Company					Gross	EBITDA	Net Income		V		
Boyd Group Services ¹	\$2,432	\$1,077	\$177	\$42	44.3%	7.3%	1.7%	29.9%	13.0%	33.1%	0.3%
Driven Brands ²	2,033	880	514	134	43.3%	25.3%	6.6%	38.6%	50.2%	38.7%	67.0%
Mister Car Wash ³	877	608	271	91	69.4%	31.0%	10.4%	15.6%	11.7%	6.2%	28.3%
Monro ⁴	1,343	457	171	40	34.0%	12.7%	3.0%	0.4%	2.2%	(13.3%)	(4.8%)
Valvoline ^{5, 6}	1,282	483	317	67	37.7%	24.7%	5.2%	6.8%	25.2%	NM	NM
Total Median	\$1,343	\$608	\$271	\$67	43.3%	24.7%	5.2%	15.6%	13.0%	19.7%	(2.2%)

MNRO TSX: BYD

DRVN

VVV

Metrics for VVV based on retail services business estimates

MCW LTM period as of 3/31/2023

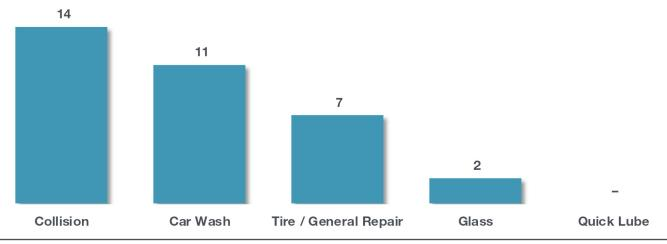
Oil Change Car Wash Collision Service **Tires**

Select Automotive Service M&A Activity

					Store
Date	Vertical	State	Buyer	Target	Count
Mar-23	Collision	FL	Classic Collision	Irish Mike's Collision	1
Mar-23	Collision	CO	Classic Collision	BJ's Auto Theft & Collision	1
Mar-23	Collision	FL	Classic Collision	Auto Tech Collision Center	1
Mar-23	Car Wash	TX	WhiteWater Express	Bubble King Car Wash	1
Mar-23	Glass	MO	Safelite	Mark's Mobile Glass	5
Feb-23	Car Wash	VA	Flagstop Car Wash	Hogwash Express	1
Feb-23	Tire / General Repair	ОН	Belle Tire	Tireman Auto Service Centers	18
Feb-23	Car Wash	NY	Splash Car Wash	Knockout Car Wash	1
Feb-23	Car Wash	MI	Performance Plus	Quick Lube	3
Feb-23	Tire / General Repair	CO	Leeds West Groups	Midas location in Parker, CO	1
Feb-23	Collision	MN	Classic Collision	Gale's Auto Body	1
Feb-23	Tire / General Repair	KY	Tire Discounters	Skip Cottrell's Tire Pros	1
Feb-23	Car Wash	CA	Quick Quack Car Wash	Scrub Bot Express Wash	1
Feb-23	Car Wash	FL	Zips Car Wash	Woodie's Wash Shack	10
Feb-23	Tire / General Repair	IL	Monro, Inc.	QC Auto Service and Muscatine Tire	5
Jan-23	Collision	GA/TN	Crash Champions	European Collision	4
Jan-23	Collision	CA	Crash Champions	Crocketts Premier Auto Body, Inc.	1
Jan-23	Tire / General Repair	IL	GreatWater 360 Auto Care	Tire Tracks USA	14
Jan-23	Car Wash	FL	El Car Wash	Bill's Car Wash / Florida Auto Wash	3
Jan-23	Collision	CA	Crash Champions	Stymeist Collision Centers	4
Jan-23	Collision	FL	Classic Collision	R&R CARSTAR Collision	1
Jan-23	Car Wash	CA	Go Car Wash	Moreno Valley Car Wash	1

YTD Deal Count — M&A Activity by Number of Transactions

(Transaction Count in Actuals)



Car Wash

Oil Change

Collision

Service

Tires

Piper Sandler's Vehicle Aftermarket Investment Banking Team



Treavor Hill

Managing Director

Co-Head of Vehicle Aftermarket

Treavor.Hill@psc.com

C: (617) 230-2724



Jim Reilly
Managing Director
Co-Head of Vehicle Aftermarket
James.Reilly@psc.com
C: (612) 271-2850



Ari Lowell
Vice President
Vehicle Aftermarket
Ari.Lowell@psc.com
C: (612) 849-6357



Chau Mai Associate Vehicle Aftermarket Chau.Mai@psc.com C: (612) 246-5456



Graem Fenson
Analyst
Vehicle Aftermarket
Graem.Fenson@psc.com
C: (612) 597-3099

Car Wash

Oil Change

Collision

Service

Tires

Recent Piper Sandler Vehicle Aftermarket Transactions



Out-of-Court Restructuring

January 2023



has acquired



November 2022



has been acquired by



November 2022



has been acquired by



September 2022



has been acquired by

«Ripple Industries LLC

April 2022



has been acquired by



January 2022



has acquired



August 2021



Initial Public Offering

June 2021



SMARTCAP*

Debt Refinancing

June 2021



Equity Capital Raise

May 2021



has been acquired by



March 2021



Initial Public Offering

March 2021

Automotive Service Quarterly

Car Wash Oil Change Collision Service **Tires**

Piper Sandler Disclosures

Research Independence

- Our research analysts are independent from our investment bankers and develop their opinions based on the results and merits of a covered company
- Our research analysts, together with research management, make their own coverage decisions, including decisions to initiate or terminate coverage. Our investment bankers do not have any input into companyspecific coverage decisions
- Piper Sandler does not offer favorable research or specific ratings or price targets in consideration of, or as an inducement for, investment banking business
- Our research analysts do not participate in efforts to solicit investment banking business

- Piper Sandler Companies (NYSE: PIPR) is a leading investment bank driven to help clients Realize the Power of Partnership®
- Securities brokerage and investment banking services are offered in the U.S. through Piper Sandler & Co., member SIPC and NYSE; in the U.K. through Piper Sandler Ltd., authorized and regulated by the U.K. Financial Conduct Authority; and in Hong Kong through Piper Sandler Hong Kong Ltd., authorized and regulated by the Securities and Futures Commission
- Alternative asset management and fixed income advisory services are offered through separately registered advisory affiliates
- ©2023. Since 1895. Piper Sandler Companies. 800 Nicollet Mall, Minneapolis, Minnesota 55402-7036